

New River Gardens

A collection of exceptional new 3 and 4 bedroom family homes, close to Wormley village and the banks of the New River.





The perfect balance of connected country living

A home at New River Gardens offers an abundance of outdoor space in a great location with so much more on your doorstep.

Close to the riverside, parks and pretty villages, New River Gardens is the perfect choice for everyone. Whether you are seeking more space with a close-knit community to put down roots, or looking for a laid-back lifestyle in the countryside, there is something for everyone at New River Gardens.

The very best of Hertfordshire is on the doorstep, offering plenty to do in your downtime, from eating out to exploring the outdoors.

There is an impressive number of excellent primary, secondary, state and independent schools in the local area, including, The Broxbourne School, Broxbourne Church of England Primary School, Wormley Primary School and the highly regarded Haileybury Independent School.



House types

The Stort
3 bedroom house
Plots 1, 2, 3, 4
948 sqft

The Ash
3 bedroom house
Plots 5, 6, 7, 8
948 sqft

The Purwell
4 bedroom house
Plots 9, 11
1,454 sqft

The Ivel
4 bedroom house
Plots 10, 12, 13
1,443 sqft





The Stort

3 bedroom semi-detached — Plots 1-4

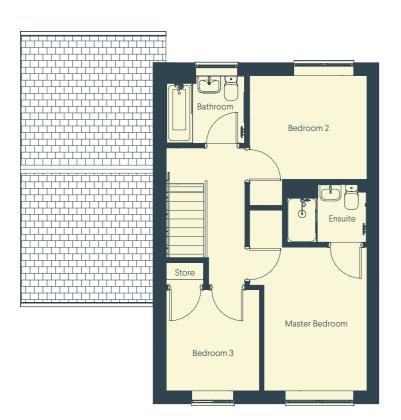
88 sqm / 948 sqft





Ground floor

Kitchen/Dining	
5.29m x 3.82m	17'4" x 12'6"
TV Room	
4.35m x 3.03m	14'3" x 9'11"
Garage	
6.01m x 3.01m	19'9" x 9'11"



First floor

Master Bedroom 3.79m x 2.70m	12'5" x 8'11"
Bedroom 2 3.09m x 2.74m	10'2" x 9'0"
Bedroom 3 2.67m x 2.46m	8'10" x 8'1"

The Ash

3 bedroom detached — Plots 5-8

88 sqm / 948 sqft





Ground floor

Kitchen/Dining 5.16m x 4.05m	16'11" x 13'3"
TV Room 4.35m x 2.90m	14'3" x 9'6"
Garage 6.01m x 3.01m	19'9" x 9'11"



First floor

Master Bedroom	
3.79m x 2.58m	12'5" x 8'6"
Bedroom 2	
2.96m x 2.96m	9'9" x 9'9"
Bedroom 3	
2.67m x 2.46m	8'10" x 8'1"

Computer generated image is indicative only.

The Purwell

4 bedroom detached – Plots 9 & 11

135 sqm / 1,454 sqft

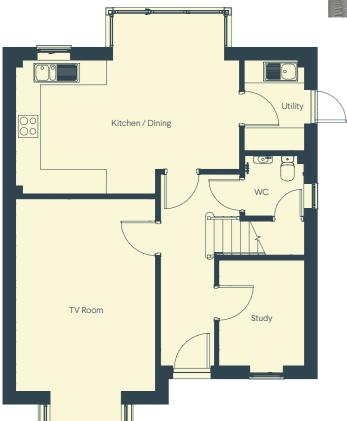


The Ivel

4 bedroom detached — Plots 10, 12, 13

134 sqm / 1,443 sqft





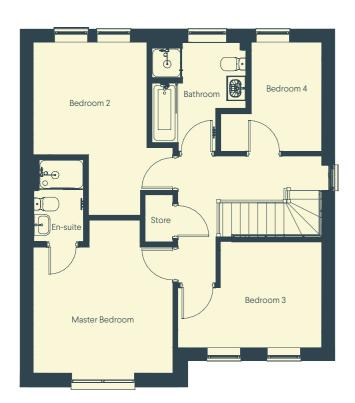
Ground floor

Kitchen/Dining		
5.91m x 3.53m	19'5" x 11'7"	
TV Room		
5.09m x 3.69m	16'8" x 12'1"	
Garage		
2.80m x 2.26m	9'2" x 7'5"	
Utility		
2.39m x 1.59m	7'10" x 5'3"	



Ground floor

Kitchen/Dining	
6.30m x 4.15m	20'8" x 13'7"
TV Room	
4.87m x 3.34m	16'0" x 11'0"
Study	
3.05m x 2.33m	10'0" x 7'8"
Utility	
3.34m x 1.62m	11'0" x 5'4"



First floor

Master Bedroom 3.69m x 3.33 m	12'1" x 10'11"
Bedroom 2 3.92m x 3.01m	12'10" × 9'10"
Bedroom 3 3.81m x 2.81m	12'6" x 9'3"
Bedroom 4 2.89m x 1.86m	9'6" x 6'1"



First floor

Master Bedroom	
5.26m x 3.59m	17'3" x 11'9"
Bedroom 2	
3.95m x 2.91m	13'0" x 9'7"
Bedroom 3	
3.34m x 3.06m	11'0" x 10'1"
Bedroom 4	
3.44m x 2.33m	11'3" x 7'8"

Computer generated image is indicative only.

New River Gardens · Wormley

Specifications and details

Kitchen

- Contemporary Chelford range kitchen*
- Under cabinet LED lighting
- Quartz worktops*
- Integrated Bosch and AEG appliances (or similar) including fridge/freezer, induction hob, stainless steel double oven, washing machine, dishwasher
- Hansgrohe single lever mixer tap
- Stainless steel Franke sink
- LED downlighting

Internal finishes

- \bullet Ceramic wall tiles to bathrooms and ensuites
- Porcelain floor tiles to bathrooms and ensuites
- Karndean flooring (or equivalent) and quality carpets
- Oak veneer or oak glazed internal doors
- Walls to be finished in Bleached Lichen 2 and high humidity areas finished in white
- Ceilings and woodwork to be finished in Brilliant White
- Square edged and single route skirting and architraves
- Stainless steel door handles and hinges
- White sockets and light switches
- Pendant lighting
- LED downlights to bathrooms

Bathrooms & Ensuites

- Contemporary white sanitaryware
- Hansgrohe single lever basin mixer tap
- Thermostatic shower mixer
- Low profile shower trays
- Glass shower and bath screens
- Hansgrohe thermostatic bath mixer tap
- Chrome heated towel rail

External features

- uPVC bifold doors and windows
- Composite front door with pull handle, weather bar and letter plate
- Stainless steel door numbering
- Ribbed stone grey garage door (upgrade to electric is optional)
- External lighting
- Electric vehicle charging port
- Off-street parking
- Private gardens

*A selection of choice subject to build stage. Computer generated imagery is indicative only.





Stay connected locally and to central London





New River Gardens

St Laurence's Drive, Wormley, Hertfordshire EN10 6LH



Sales enquiries

01992 940955

info@lanesexclusivehomes.co.uk

www.lanesexclusivehomes.co.uk

A development by







Whilst every care has been taken to ensure accuracy these particulars do not constitute part of any offer or contract and the right to change plans, specifications and materials is reserved. All measurements are given as a guide only. Purchasers are advised to check plot specific dimensions and specifications prior to reservation. No liability can be accepted for any errors arising there from. Development images are indicative and may vary. Specifications for this development may not include fixtures, fittings and furnishings shown in the photographs and illustrations. Features and finishes are shown for illustrative purposes only and are not intended to form part of any contract or warranty. No responsibility is taken for any other error, omission, or mis-statements in these particulars. Neither the vendor nor its agents make or give, whether in these particulars, during the negotiations or otherwise, any representation or warranty in relation to this property.